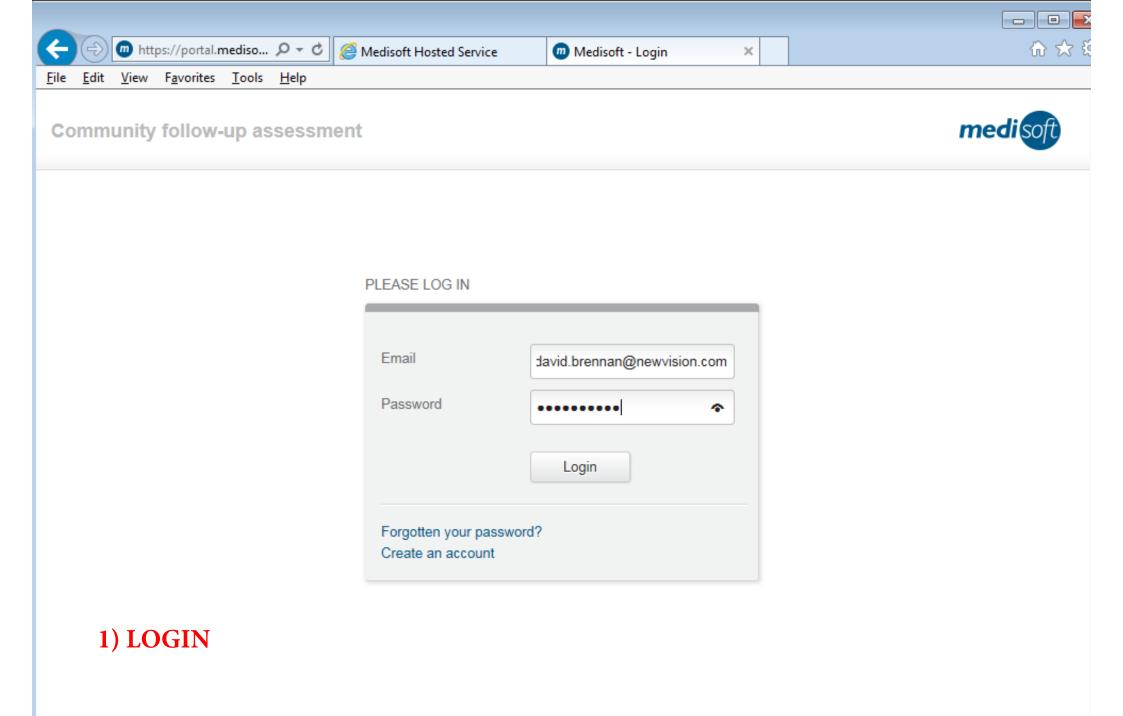
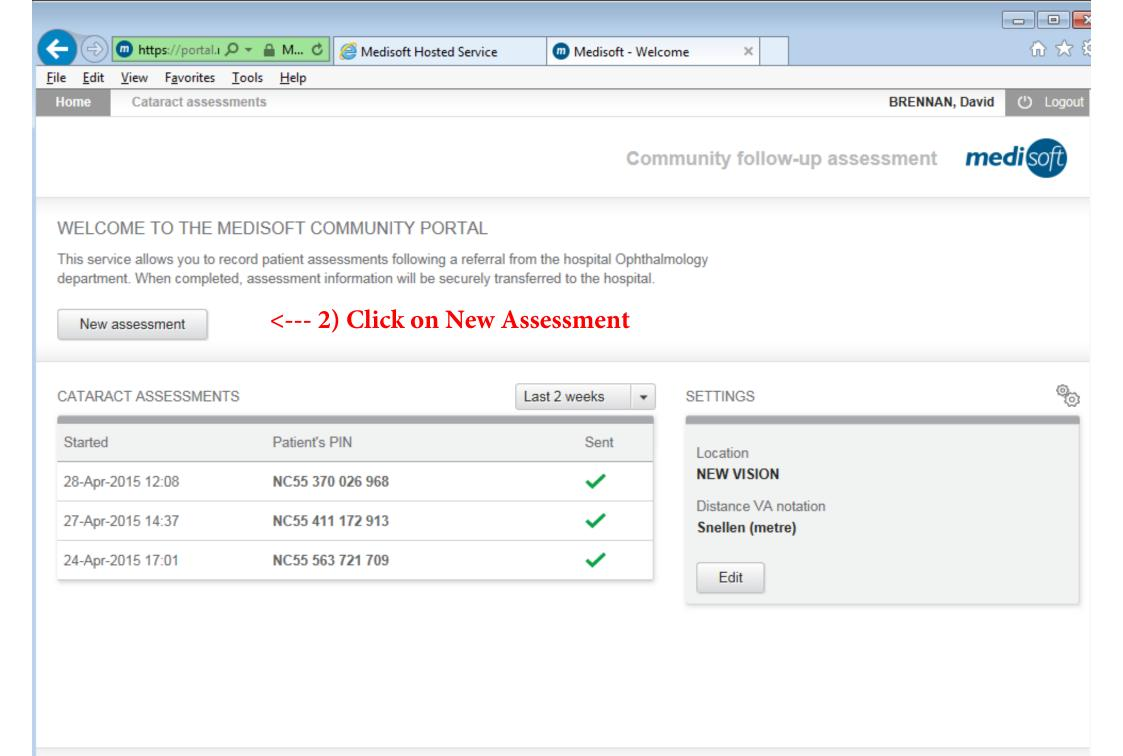
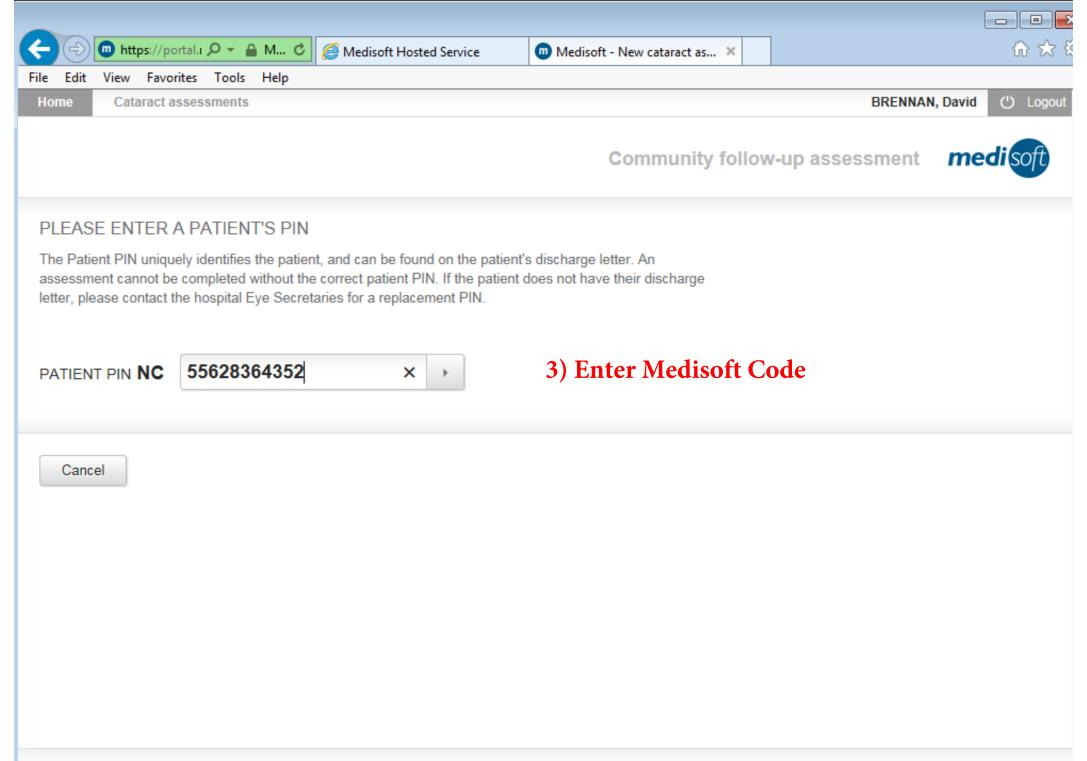
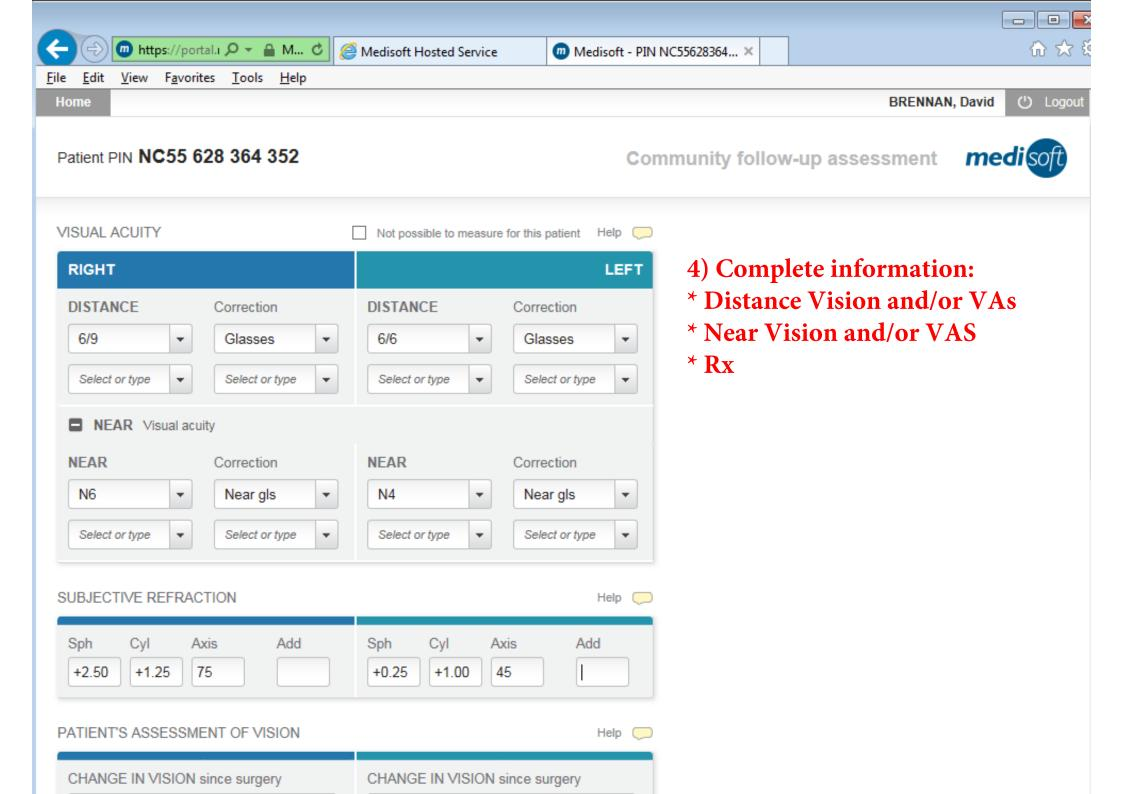
Recording a community cataract assessment online









e Edit View Favorites Tools Help		Medisoft Hosted Service	Medisoft - PIN NC556	28364 ×	Γ. Ch
UBJECTIVE REFRACTION			Help 🢭		
Sph Cyl Axis Add +2.50 +1.25 75		Sph Cyl Axis +0.25 +1.00 45	Add	-	td. NB These items only
ATIENT'S ASSESSMENT OF VISION			Help 🦲		<u>l for the post op eye</u> essment of of vision
CHANGE IN VISION since surgery Select	•	CHANGE IN VISION since sur Improved	gery	- W	nproved orse o change
VERALL SATISFACTION			Help 🦲	*Satisfa	
SATISFACTION with quality of care Select	•	SATISFACTION with quality of Satisfied	f care	- D	atisfied Pissatisfied Feither
OST-OPERATIVE COMPLICATIONS		Satisfied Neither satisfied nor dissatist	fied 💭	*Post O	Op Complications
REQUIRES REVIEW by ophthalmolog	ist	Dissatisfied			es/No c Send Now
Select	-	No	-	J) Cher	Cond now

Print



🔶 🕘 间 https://portal.i 🗴	🗸 🔒 M 🖒 🥔 Medisoft Hosted	d Service 🛛 💿 Medisoft - Welc	come ×	ŵ	े 🌣	
File Edit View Favorites	Tools Help					
Home Cataract assess	nents			BRENNAN, David 🕛	Logou	
		Con	nmunity follow-up asses	sment mediso	oft	
This service allows you to re-	EDISOFT COMMUNITY POF cord patient assessments following a d, assessment information will be se	a referral from the hospital Ophthal	Imology			
CATARACT ASSESSMENTS	3	Last 2 weeks 🔹	SETTINGS		Q.	
Started	Patient's PIN	Sent	Location			
28-Apr-2015 12:55	NC55 628 364 352	~	NEW VISION			
28-Apr-2015 12:08	NC55 370 026 968	~	Distance VA notation Snellen (metre)			
27-Apr-2015 14:37	NC55 411 172 913	~	Edit			
24-Apr-2015 17:01	NC55 563 721 709		Luit			

DONE - all the information matches the Optomanager entry so can be done using that information later. Should take 90 seconds can be delegated if you so wish.